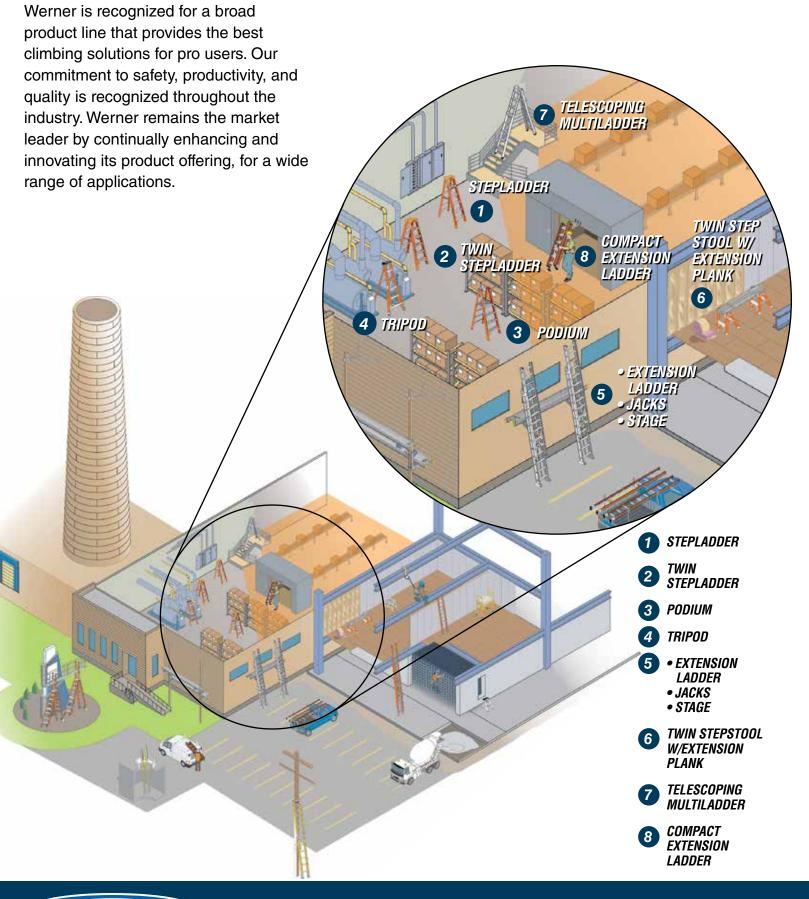


SOLUTION SELLING GUIDE

There's a Ladder Solution for Every Job.





Selecting the Right Ladder.

LADDER STYLES



- SINGLE-SIDED STEPLADDER
 Industry standa
 - Industry standard stepladder has now been upgraded
 - Includes LOCKTOP™ and EDGE360™

2 TWIN STEPLADDER

- Ideal for two-person jobs
- 300lbs capacity per side
- Includes LOCKTOP™ and EDGE360™

3 PODIUM & PLATFORM LADDERS

- Large platform for long standing comfort
- Includes EDGE360[™]

4 TRIPOD STEPLADDER

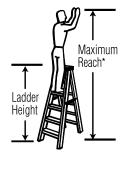
- Ideal for tight spaces
- Use between wall studs or hard to reach places
- Stable on uneven ground

5 EXTENSION LADDERS

- Extends to varying lengths in one foot increments
- Access roof tops and higher elevations on construction sites
- Includes ALFLO[®] Rung Joints and SHU-LOK[®] features

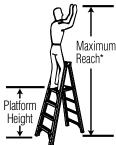
LADDER HEIGHT

STEPLADDERS



Ladder Height	Maximum Reach
3'	7'
4'	8'
5'	9'
6'	10'
7'	11'
8'	12'
10'	14'
12'	16'

PODIUM & PLATFORM LADDERS



-	Platform Height	Maximum Reach		
n	2'	8'		
	4'	10'		
	6'	12'		
	8'	14'		
	10'	16'		

EXTENSION LADDERS



Ladder Height	Maximum Reach
16'	15'
20'	19'
24'	23'
28'	27'
32'	31'



L6200SERIES **STEPLADDER**

Available in 4', 6', 8', 10' and 12' sizes



Type IA, 300 lb. Duty Rating

Load capacity combined weight of user and materials

LEANSAFE LEANING LADDER

- Designed to lean up against walls, corners and poles
- Rail latch locks legs together when in leaning mode

SPECIFICATIONS

			Steplado	ler Mode	Leaning Mode		
Model No.	Grainger No.	Size	Max. Standing Height	Max. Reach Height	Max. Standing Height	Max. Reach Height	
L6204	416K76	4'	1'-8"	8'-4"	10"	7'-3"	
L6206	416K77	6'	3'-10"	10'	2'-10"	9'	
L6208	416K78	8'	5'-9"	12'	4'-9"	11'	
L6210	416K79	10'	7'-8"	14'	6'-8"	13'	
L6212	416K80	12'	9'-7"	16'	8'-7"	15'	
		*as	sumes a 5'-6" pers	on with a vertica	al 12" reach		

LDP7306SERIES STEPLADDER

Available in 6' size *Stepladder Mode

Type IAA, 375 lb. Duty Rating

Load capacity combined weight of user and materials



PROFESSIONAL PURPOSE 3-IN-1 LADDER

- Seamlessly changes from a step to a straight ladder in one adjustment
- 375lb Load Capacity
- Seamless Position Change
- One Hand Lock Adjustment
- Versatile Leaning Top

SPECIFICATIONS

Model No.	Grainger No.	Stepladder Size	Stepladder Max. Reach Height	Extension Ladder Size	Extension Max. Reach Height	Approx. Weight
LDP7306	55YD53	8'	10'	9'	13'	33.8 lbs.

DIMENSIONS

Тор:	5-3/4" x 13"	Platform:	16" x 6" (extension position)
Front Rails:	3-1/8" wide	Rear Rails:	3-1/8" wide
Front Flange:	1-3/16" wide	Rear Flange:	1-3/16" wide

6200SERIES STEPLADDER

Type IA, 300 lb. Duty Rating

Available in 3', 4', 5', 6', 7', 8', 10' and 12' sizes

Load capacity combined weight of user and materials



WERNER #1 IN LADDERS

T6200SERIES **TWIN STEPLADDER** Type IA, 300 lb. Duty Rating per side

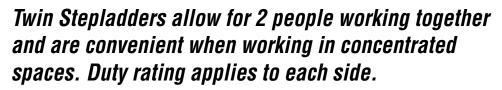
Available in 3', 4', 5', 6', 8', 10' and 12' sizes

Load capacity per side combined weight of user and materials











T6203	41D246	3'	18-1/8"	29"	16.0
T6204	6YG79	4'	19-7/8"	36-1/8"	19.0
T6205	3AZX6	5'	21-5/8"	43-1/8"	23.0
T6206	6YG80	6'	23-3/8"	50-1/8"	27.0
T6208	6YG81	8'	26-7/8"	64-1/8"	37.0
T6210	3AZX7	10'	30-3/8"	78-1/8"	54.5
T6212	3AZX8	12'	33-7/8"	92-1/8"	68.5



PD6200SERIES **PODIUM LADDER**Type IA, 300 lb. Duty Rating**PD7300**SERIES **PODIUM LADDER**Type IAA, 375 lb. Duty Rating

Load capacity combined weight of user and materials







The Podium Ladder is ideal for working at fixed heights, reaching all directions, and provides secure feel with wrap-around waist high guard rail.



PD6200SERIES PODIUM LADDER without CASTERS

Model No.	Grainger No.	Duty Rating	Height (Size) to Platform	Rail Length	Approx. Width	Approx. Spread	Approx. Shipping Wt. Lbs.
PD6203	20KJ26	300 lbs.	3'	6'	26"	36"	21.0
PD6204	20KJ27	300 lbs.	4'	7'	27"	43"	26.5
PD6206	20KJ28	300 lbs.	6'	9'	31"	55"	32.5
PD6208	20KJ29	300 lbs.	8'	11'	34"	67"	44.5
PD6210	20KJ30	300 lbs.	10'	13'	38"	80"	55.5

PD7300SERIES **PODIUM LADDER without CASTERS**

Model No.	Grainger No.	Duty Rating	Height (Size) to Platform	Rail Length	Approx. Width	Approx. Spread	Approx. Shipping Wt. Lbs.
PD7303	36FX50	375 Lb.	3'	6'	26"	36"	21.0
PD7304	36FX51	375 Lb.	4'	7'	27"	43"	26.5
PD7306	36FX52	375 Lb.	6'	9'	31"	55"	38.5
PD7308	36FX53	375 Lb.	8'	11'	34"	67"	45.5

PD6200-4CSERIES PODIUM LADDER with CASTERS

Model No.	Grainger No.	Duty Rating	Height (Size) to Platform	Rail Length	Approx. Width	Approx. Spread	Approx. Shipping Wt. Lbs.
PD6203-4C	45ED64	300 Lb.	3'	6'	26"	36"	28.5
PD6204-4C	45ED65	300 Lb.	4'	7'	27"	43"	33.5
PD6206-4C	45ED66	300 Lb.	6'	9'	31"	55"	45.5
PD6208-4C	45ED67	300 Lb.	8'	11'	34"	67"	52.5
PD6210-4C	45ED68	300 Lb.	10'	13'	38"	80"	62.5

PD7300-4CSERIES **PODIUM LADDER with CASTERS**

Model No.	Grainger No.	Duty Rating	Height (Size) to Platform	Rail Length	Approx. Width	Approx. Spread	Approx. Shipping Wt. Lbs.
PD7303-4C	45ED69	375 Lb.	3'	6'	26"	36"	28.5
PD7304-4C	45ED70	375 Lb.	4'	7'	27"	43"	33.5
PD7306-4C	45ED71	375 Lb.	6'	9'	31"	55"	45.5
PD7308-4C	45ED72	375 Lb.	8'	11'	34"	67"	52.5



FTPSERIES TRIPOD STEPLADDER Type IA, 300 lb. Duty Rating

Available in 4', 6', 8', 10' and 12' sizes

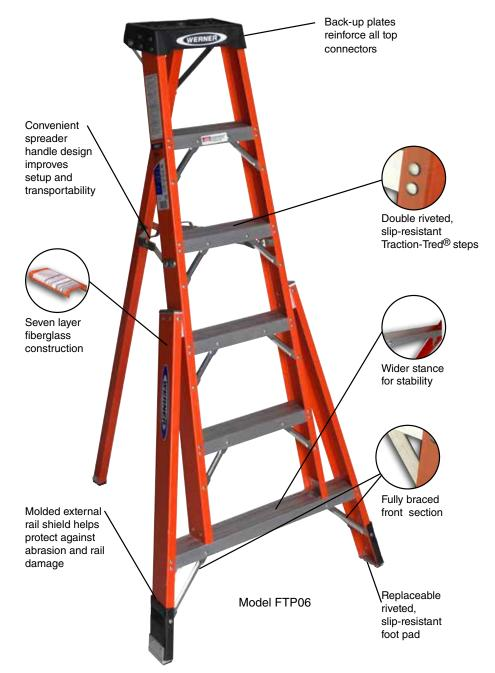
Load capacity combined weight of user and materials







The Tripod Stepladder provides ease of access to your work environment, with back rail maneuverability to fit through studs, into tight areas, around corners and uneven surfaces



FTPSERIES TRIPOD STEPLADDER

Model No.	Grainger No.	Size	Approx. Width	Approx. Spread	Approx. Shipping Wt. Lbs.
FTP6204	4ZY19	4'	31"	30-1/2"	17.0
FTP6206	4EB99	6'	36"	43-3/4"	23.0
FTP6208	4ZY20	8'	40"	57"	31.0
FTP6210	41D249	10'	51"	71"	42.0
FTP6212	41D250	12'	54"	77-3/4"	51.0

WERNER #1 IN LADDERS

OBELOOSERIES **ELECTRICIAN'S JOBSTATION**

Type IAA, 375 lb. Duty Rating

Available in 4', 6', 8', 10' and 12' sizes

Load capacity combined weight of user and materials

secures tools from falling

4 foot model)

grade bracing

Convenient conduit cutting

system (not available on the

both large and small spools

JTool Lass Sincluded







OBELOOSERIES ELECTRICIAN'S JOBSTATION

Model No.	Grainger No.	Size	Approx. Width	Approx. Spread	Approx. Shipping Wt. Lbs.
OBEL04	1FCF1	4'	19-7⁄8"	29"	16.0
OBEL06	1FCF2	6'	23-3⁄8"	41-1/4"	24.0
OBEL08	1FCF3	8'	26-7/8"	53-5⁄8"	32.0
OBEL10	1FCF4	10'	30-3⁄8"	65-7/8"	41.0
OBEL12	1FCF5	12'	33-7⁄8"	78-1/4"	51.5

MTSERIES **TELESCOPING MULTILADDER**

Available in 3'-5', 4'-7', 5'-9' and 6'-11' stepladder sizes

Type IA, 300 lb. Duty Rating per side

Load capacity per side combined weight of user and materials



POSITION #1 Twin Stepladder



POSITION #2 Stairway Stepladder



POSITION #3 Extension Ladder



POSITION #4 Self-Supporting 2-Scaffold

MTSERIES TELESCOPING MULTILADDER

Model No.	Grainger No.	Stepladder Height	Extension Height	Stair Height	Scaffold Length	Approx. Shipping Wt. Lbs.
MT-13	2NKW6	3' to 5'	7' to 11'	3' to 5'	1' to 2'	31.5
MT-17	2NKW7	4' to 7'	9' to 15'	4' to 7'	1' to 3'	39.5
MT-22	2NKW8	5' to 9'	11' to 19'	5' to 9'	1' to 4'	47.0
MT-26	2NKW9	6' to 11'	13' to 23'	6' to 11'	1' to 5'	62.6



D6200-2SERIES **EXTENSION LADDER**

Available in 16', 20', 24', 28, 32' and 40' sizes

Type IA, 300 lb. Duty Rating

Load capacity combined weight of user and materials



OPTIONAL LEVELER PRODUCT FOR UNEVEN SURFACES. MODEL: D7100-2LV

CONSISTING OF THE

D6200-2SERIES EXTENSION LADDER

Model No.	Grainger No.	Total Length of Sections	Max. Working Length	Approx. Shipping Wt. Lbs.
D6216-2	3W620	16'	13'	36.5
D6220-2	3W184	20'	17'	44.5
D6224-2	3W139	24'	21'	52.0
D6228-2	3W140	28'	25'	59.5
D6232-2	3W185	32'	29'	71.5
D6240-2	4XP10	40'	35'	88.5

D6200-3SERIES **COMPACT EXTENSION LADDER**

Available in 16', 20', 24', 28, and 32' sizes



Innovative 3-section design allows for:

- Storing convenience and maneuverability
- Ease of transport on compact vehicles
- · Versatility use indoors or outdoors

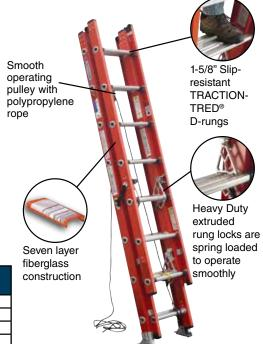


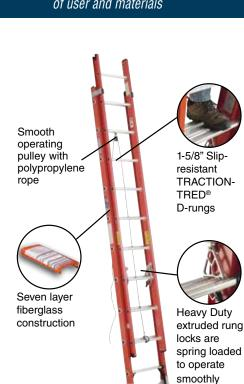
D6200-3SERIES EXTENSION LADDER

Model No.	Grainger No.	Total Length of Sections	Max. Working Length	Approx. Shipping Wt. Lbs.
D6216-3	22E977	18'	13'	40.5
D6220-3	22E978	23'	17'	54.0
D6224-3	22E979	27'	21'	61.0
D6228-3	22E980	31'	25'	74.5
D6232-3	22E981	35'	29'	81.0

Type IA, 300 lb. Duty Rating

Load capacity combined weight of user and materials





WERNER #1 IN LADDERS

D6400-2SERIES LIGHTWEIGHT EXTENSION LADDER Type IA, 300 lb. Duty Rating D7200-2SERIES LIGHTWEIGHT EXTENSION LADDER Type IAA, 375 lb. Duty Rating

Load capacity combined weight of user and materials



D6400-2SERIES LIGHTWEIGHT EXTENSION LADDER

Model No.	Grainger No.	Total Length of Sections	Max. Working Length	Approx. Shipping Wt. Lbs.
D6416-2	36FX54	16'	13'	32
D6420-2	36FX55	20'	17'	40
D6424-2	36FX56	24'	21'	46
D6428-2	36FX57	28'	25'	53

D7200-2SERIES LIGHTWEIGHT EXTENSION LADDER

Model No.	Grainger No.	Total Length of Sections	Max. Working Length	Approx. Shipping Wt. Lbs.	
D7216-2	36FX58	16'	13'	36	
D7220-2	36FX59	20'	17'	44	
D7224-2	36FX60	24'	21'	51	
D7228-2	36FX61	28'	25'	58	



LADDER SAFETY AND INSPECTION GUIDE

WERNER

CLIMBING PRO"

- Safety training manual
- Safety training DVD
- Ladder Safety Tips Brochures

LADDER SAFETY TRAINING KIT TRAINING MATERIALS

- Written quiz
- Downloadable literature CD
- Downloadable Ladder Inspection Form
- 8S1241



#1 IN LADDERS

Stepladder Fiberglass Grode Areas of Damage	Steps: Rails: Labels: Pail Shelf: Top: Spreader: General: Other: Actions:	ft. Wood Loose, Cracked, Bent or Missing Cracked, Bent, Split or Frayed Rail Shields Missing or Not Readable Loose, Bent, Missing or Broken Cracked, Loose or Missing Loose, Bent or Broken Rust, Corrosion or Loose Bracing, Shoes, Rivets adder tagged as damaged & removed adder is in good condition	Yes	No		tension Lado Fiberglass Circle Areas of Damage	Alu	Rungs: Rails: Labels: Rung Locks Hardware: Shoes: Rope/Pulley: Other: General:	ft. Loose, Cracked, Bent or Missing Cracked, Bent, Split or Frayed Missing or Not Readable Loose, Bent, Missing or Broken Missing, Loose or Broken Worn, Broken or Missing Loose, Bent or Broken Bracing Rivets Rust, Corrosion or Loose	Yes	No
--	---	--	-----	----	--	---	-----	--	---	-----	----

WERNER



WERNERCO.COM

AVAILABLE THROUGH

For more information contact your Grainger Representative or visit Grainger.com[®]

8SS7293 GM7147 Rev F ©2020 WernerCo 03/20